KOHLER.

Models: 6VSG

Natural Gas/LPG 24/36/48 VDC

S 9001 KOHLER



The Kohler[®] Advantage

• High Quality DC Power

- 6 kW DC generator designed specifically for renewable energy applications and other remote applications
- Provides consistent DC output to maintain battery banks directly without inefficient conversions from alternating current
- Can be used for industrial battery bus support to reduce the size of battery banks

Quiet and Economical

- Variable speed helps to keep noise low and reduce fuel consumption as compared to fixed-speed AC generators
- Generator can maintain batteries directly without the need for an expensive converter or monitoring equipment
- Flexible
 - Generator senses when battery bank is running low and automatically turns on to maintain batteries when renewable energy sources cannot keep up with demand
 - Generator can also be set up to turn on when the renewable system's inverter sends a signal
 - Compatible with positive or negative grounded systems
 - o 24, 36, and 48 volt configurations
- Premium 5-year/2000 Hour Limited Warranty Included Kohler is known for extraordinary reliability and performance. Kohler's premium limited warranty covers parts, labor, and travel for the full warranty period.

Standard Features

- VSC Controller
 - $\circ\,$ Electronic speed control responds quickly to varying demand
 - Backlit LCD display with adjustable contrast is easy to read in direct sunlight or low light
- Certifications
 - Meets applicable U.S. Environmental Protection Agency (EPA) emissions regulations for all 50 states, for both LPG and natural gas *
 - o cUL/UL 2200 listed
- Standard Features
 - KOHLER Energy Management System: allows remote monitoring and control of the generator from anywhere in the world
 - Kohler PRO 10W-50 synthetic oil extends oil change intervals to 300 hours
- Optional Accessories Available
 - Programmable Interface Module (PIM): provides 2 inputs and 6 outputs for custom control of circuits (available only if communications kit is not installed)
 - Oil Make-Up Kit: extends the time between oil level checks to 24 hours
- Optional Communications Kit Available
- o Factory-installed inside the generator set
- Enclosure intrusion alarm
- $\circ~$ Low fuel pressure switch
- $\circ~$ Interface board with 2 inputs and 6 outputs
- Factory-programmed inputs and outputs: Input 1: Fuel Pressure Low Warning
 - Input 2: Enclosure Intrusion Alarm
 - Output 1: Run
 - Output 2: Common Fault
 - Output 3: Battery Voltage Low
 - Output 4: Fuel Pressure Low Warning
 - Output 5: Enclosure Intrusion Alarm Warning
 - Output 6: Reserve Oil Empty (oil makeup kit required)
- As a stationary generator set powered by a spark-ignited engine, this product is not required to meet CARB-specific off road engine regulations.

Generator Ratings

	Nominal Voltage	Output Voltage		tings as and LPG
Model	VDC	VDC	kW	Amps
	24	27	6	223
6 VSG	36	40.5	6	149
	48	54	6	112

RATINGS: Ratings are in accordance with ISO-3046/1, BS5514, AS2789, and DIN 6271. GENERAL GUIDELINES FOR DERATING: ALTITUDE: Derate 4% per 305 m (1000 ft.) elevation above 915 m (3000 ft.). TEMPERATURE: Rated at 6 kW for the entire operating range, -29 to 49°C (-20 to 120°F). Availability is subject to change without notice. The generator set manufacturer reserves the right to change the design or specifications without notice and without any obligation or liability whatsoever.

Alternator Specifications

Alternator Specifications

6VSG
Kohler
3
NEMA MG1-1.66
Class H
Class H
1, Sealed Ball
Direct
Full
±0.5%
100% of Rating
less than 1 VRMS with batteries connected

Alternator Features

- · NEMA, IEEE, and ANSI standards compliance for temperature rise
- Self-ventilated and dripproof construction
- Vacuum-impregnated windings with fungus-resistant • epoxy varnish for dependability and long life
- · Brushless three-phase PMG alternator with neodymium/iron/boron permanent magnet excitation

1.9 (2.0)

1, Cartridge

Integral

Application Data

Engine Electrical

0		0	
Engine Specifications	6VSG	Engine Electrical System	6VSG
Manufacturer	Kohler	Ignition system	Electronic,
Engine: model, type	CH740 4-Cycle		Capacitive Discharge
Cylinder arrangement	V-2	Starter motor rated voltage (DC)	12
Displacement, cm ³ (cu. in.)	725 (44)	Battery Charging Alternator	
Bore and stroke, mm (in.)	83 x 67 (3.27 x 2.64)	Ground	Negative
Compression ratio	9:1	Volts (DC)	12
Main bearings: quantity, type	2, Parent Material	Amps (DC)	15
Rated RPM	2300-2900	Engine Starting Battery *	
Maximum RPM	3300	Ground	Negative
Maximum engine power, kW (HP)*		Volts (DC)	12
LPG	15.8 kW (21.2 HP)*	Battery quantity	1
Natural Gas	13.8 kW (18.5 HP)*	Recommended cold cranking amps:	
* Current-limited to 6 kW		(CCA) rating for -18°C (0°F)	500
Cylinder head material	Aluminum	Group size	51
Valve material	Steel/Stellite [®]	 * Battery not included with the generator 	set. Available as loose
Piston type and material	Aluminum Alloy	accessory from Kohler Co.	
Crankshaft material	Heat Treated, Ductile Iron	Lubrication	
Governor: type	Electronic	Lubricating System	6VSG
Frequency regulation, no load to ful			
Frequency regulation, steady state	±0.5%	Туре	Full Pressure

Oil capacity (with filter), L (qt.)

Oil filter: quantity, type

Oil cooler

Exhaust

Air cleaner type

Engine

Exhaust System	6VSG
Exhaust temperature exiting the	
enclosure at rated kW, dry	104°C (220°F)

Dry

G4-213 (6VSG) 10/24h

Fuel Pipe Size

Minimum Gas Pipe Size Recommendation, in. NPT			
Pipe l	_ength,	Natural Gas	LPG
m	(ft.)	115,000 Btu/hr.	106,000 Btu/hr.
8	(25)	3/4	1/2
15	(50)	1	3/4
30	(100)	1	3/4
46	(150)	1	3/4
61	(200)	1	1

Fuel Requirements

Fuel System	61	180
Fuel System	6VSG	
Fuel types	Natural Gas or LPG	
Fuel supply inlet	1/2 NPT	
Fuel supply pressure, kPa (in. H ₂ O):		
Natural gas	1.2-2.7 (5-11)	
LPG	LPG 1.7-2.7 (7	
Fuel Composition Limits*	Nat. Gas	LPG
Methane, % by volume (minimum)	90 min.	—
Ethane, % by volume (maximum)	4.0 max.	—
Propane, % by volume	1.0 max.	85 min.
Propene, % by volume (maximum)	0.1 max.	5.0 max.
C_4 and higher, % by volume	0.3 max.	2.5 max.
Sulfur, ppm mass (maximum)	25	max.
Lower heating value,		
MJ/m ³ (Btu/ft ³), min.	33.2 (890)	84.2 (2260)

* Contact your local distributor for suitability and rating derates based on fuel compositions outside these limits.

Operation Requirements

Fuel Consumption				
Model	Fuel Type	% Load	Fuel Consumption, M³/hr. (cfh)	
	Natural Gas	100	3.3 (116)	
		75	2.7 (96)	
		50	2.1 (75)	
01/00		25	1.8 (62)	
6VSG	LPG	100	1.2 (42)	
		75	1.0 (35)	
		50	0.9 (32)	
		25	0.7 (27)	
Nominal fuel rating: Natural gas: 37 MJ/m ³ (1000 Btu/ft. ³)				
	LPG:	93 N	/IJ/m ³ (2500 Btu/ft. ³)	
LPG conversion factors:		8.58 ft. ³ = 1	lb.	
		0.535 m ³ = 1 kg		
		36.39 ft. ³ =	1 gal.	
•				

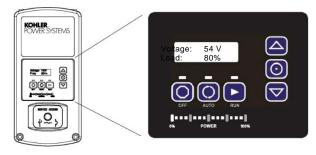
Sound Data

All sound levels are measured at 7 meters.

Sound Levels at 7 m (23 ft.)			
Load	Average dB(A)	Single Point dB(A)*	
No load	59	57	
50%	62	59	
100%	66	62	

* Compared to competitor ratings. Lowest of 8 points measured around the generator. Sound levels at other points around generator may be higher depending on installation parameters.

VSC Controller



The VSC controller provides integrated control for the 6VSG generator set and programmable interface module (PIM) or communications kit.

The VSC controller's LCD screen displays status messages and system settings that are clear and easy to read in direct sunlight or low light.

VSC Controller Features

- Membrane keypad
 - o OFF, AUTO, and RUN pushbuttons
 - Select and arrow buttons for access to system configuration and adjustment menus
- · LED indicators for OFF, AUTO, and RUN modes
- LED indicators for % load readings
- LCD display
 - $_{\odot}~$ Two lines x 16 characters per line
 - Backlit display with adjustable contrast for excellent visibility in all lighting conditions
- Scrolling system status display
 - Generator set status
 - $\circ~$ Voltage and % load
 - o Engine temperature
 - o Oil pressure status
 - o Engine starting battery voltage
- Engine runtime hours
- Date and time displays
- · Smart engine cooldown senses engine temperature
- Variable speed maintains fixed DC voltage with varying load
- User-adjustable low battery limit
- · System settings
 - System voltage (DC)
 - $\circ~$ Voltage calibration
 - o Auto start battery bank voltage limit
 - $\circ~$ Auto stop output current
 - System current limit
- Automatic start with programmed cranking cycle
- Remote two-wire start/stop capability for optional connection to a third-party inverter
- Programmable exerciser can be set to start automatically on any future day and time and run every week or every two weeks
- Front-access mini USB connector for SiteTech[™] connection
- Integral Ethernet connector for KOHLER Energy Management
- Built-in 2.5 amp battery charger for engine starting battery (powered by 120 VAC, 50/60 Hz source)



Additional VSC Controller Features

- Diagnostic messages
 - Displays diagnostic messages for the engine, generator, and programmable interface module (PIM) or communications kit
 - o Over 70 diagnostic messages can be displayed
- Maintenance reminders
- Status displays with optional Communications kit or Programmable Interface Module (PIM)
 - o Input status (active/inactive)
 - o Output status (active/inactive)

Generator Set Standard Features

- Critical silencer
- Field-connection terminal block
- Fuel solenoid valve and secondary regulator
- Generator starting battery cables
- Kohler PRO 10W-50 synthetic oil
- Line circuit breaker:
 - 24 V: 250 amps
 - 36 V: 175 amps
 - 48 V: 125 amps
- Multi-fuel system, LPG/natural gas, field-convertible
- Oil drain extension with shutoff valve
- KOHLER Energy Management System
- 16 gauge powder-coated steel enclosure
- Rodent-resistant construction
- Sound-deadening, flame-retardant foam per UL 94, class HF-1
- Premium 5-year/2000 hr limited warranty for standby (on-grid) applications
- 18-month limited warranty for non-standby (off-grid) applications

Available Options

Communication Accessories

- Communications kit (factory-installed)
- □ Programmable interface module (PIM)
 - o Provides 2 digital inputs and 6 relay outputs
 - o Available only if communications kit is not installed

Electrical System

Engine starting battery

Fuel System

□ Flexible fuel line (included with QS models)

Literature

- General maintenance literature kit
- Overhaul literature kit
- Production literature kit

Starting Aids

Carburetor heater, 120 VAC (recommended for reliable starting at temperatures below 0°C [32°F])

Miscellaneous Accessories

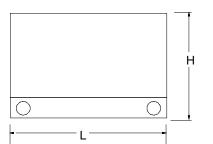
- Oil makeup kit
- _____

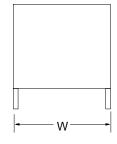
Generator Set Dimensions and Weights

Overall Size, L x W x H:

1010 x 710 x 725 mm (39.8 x 28.0 x 28.5 in.) 191 kg (420 lb.)

Shipping Weight:





NOTE: Dimensions are provided for reference only and should not be used for planning installation. Contact your local distributor for more detailed information.

DISTRIBUTED BY:

© 2024 Discovery Energy, LLC - All rights reserved.